




WARDROBE SYSTEM STOR

WARDROBE SYSTEM STOR

SIMPLE READY-MADE WARDROBE SYSTEM WITH BUILT-IN POSSIBILITIES

- 1. PRESENTATION OF THE SYSTEM
- 2. MATERIAL SOLUTIONS
- 3. SYSTEM COMPONENTS
- 4. INTERIOR SIZES AND PACKAGES
- 5. POSSIBILITY OF COMPILATION
- 6. POSSIBILITY OF DEVELOPMENT
- 7. THE POSSIBILITY OF ORDERING
- 8. 3D MODELS FOR DOWNLOADING



ABOUT THE SYSTEM

Stor is a wardrobe system for bedrooms, anterooms and children's and youth rooms.

The aim of the project was to complement and expand the current Wardrobe range, based on our proven solutions.

The Stor system is distinguished by:

- 1. a large number of solutions for customising products (large number of dimensions, materials, handles)
- 2. the possibility of functional customisation, thanks to a simple selection of ready-made interior proposals (packages).
- 3. well thought-out functional solutions (side wardrobes with mirrors, drop-down bar, pull-out trouser rack)
- 4. high quality of materials and technical solutions (sliding and folding doors, adjustable legs for precise levelling of furniture)

Wardrobe combinability and the possibility of built-in masking panels.

- 6. make the ordering process easier with the configurator and dedicated tools in VOXBOX.
- 6. availability of products in stock immediately.





BODY COLOURS (1)



OAK Kronospan K2738 Torro Cremona Oak (New decor)

FRONT AND MASKING PANELS COLOURS (5)



WHITE Kronospan 6459 BS (Simple)



OAK Kronospan K2738 Torro Cremona Oak (New decor)



SAND BEIGE Kronospan K7045 SU Champagne (4YOU FRESH)



GREY
Kronospan U8101 SU KOBALT
(Creative, Simple, Reli)



BLACK Egger U899 ST9 ASSAMITE BLACK (Creative)

The new décor will be used for cases, fronts and masking panels.

OAK







FRONT AND MASKING PANELS COLOURS





















SELECTION HANDLES (6)

Handles mounted on the back of fronts in pre-drilled holes (for each handle type)

















ELEMENTS FOR WARDROBE CONFIGURATION

-



SLIDING/FOLDING DOORS

All Stor wardrobes are equipped with the WingLine system from Hettich. This saves space when opening and is additionally equipped with a soft-closing system.







RODS, HEIGHT-ADJUSTABLE SHELVES, LED LIGHTING

The above elements are included in each Wardrobe variant.







PEDESTAL WITH 3 DRAWERS

- Equipment available in selected interior packages
- Pedestal available in 2 widths: 68 cm, 83 cm (depending on the selected package)
- If you have a wider space in your wardrobe, it can be mounted on the left or on the right (it is mounted by screwing it to the bottom panel in the prepared holes).








DROP-AWAY BAR (PANTOGRAPH), PULL-OUT TROUSER RACK

- Fittings availablle in selected interior packages
- Solutions for convenient use of the available space in high wardrobes and facilitate wardrobe organisation.









ADDITIONAL ELEMENTS FOR WARDROBE FUNCTIONALITY IMPROVEMENT - TO BE PURCHASED

SIDE WARDROBE WITH MIRROR

- Available in 5 front colours and 2 heights to match the Wardrobe height, depth of product with fronts 19 cm
- Complete with mirror and shelves (hook for accessories to be purchased),
- Side wardrobes with handle-free opening.
- Side wardrobe is dedicated only for mounting to the side of Stor wardrobe (there is no back wall)









WARDROBE SIDE OVERLAY

- Element comes in the following decors: white, grey, black, sand beige. No oak overlay available you can leave the oak body visible.
- 2 panel heights matched to wardrobe height.





COVER PANELS

- elements approx. 28.5 cm wide in the front colour (all elements in white, grey, black, sand beige, oak)
- the elements are designed to be cut to the customer's measurements in the room
- 4 size versions of panels: (TOP, BACK, SIDE for Wardrobes 225 cm and SIDE for Wardrobes 240 cm)

TOP MASKING PANEL

(dimension: 247 x 28.5 cm)


TRANSVERSE MASKING PANEL

(dimension: 60 x 28.5 cm)

SIDE MASKING PANEL


(dimension: 239.5x 28.5 cm) (dimension: 224.5 x 28.5 cm)





ACCESSORIES' HANGER

- A solution that can be purchased and screwed on anywhere (in a side wardrobe or inside a main wardrobe).





WIDE CHOICE OF DIMENSIONS AND INTERIOR PACKAGES



WARDROBE SIZE SELECTION STOR (10)



WIDTH: **125 cm** (123.6 in)

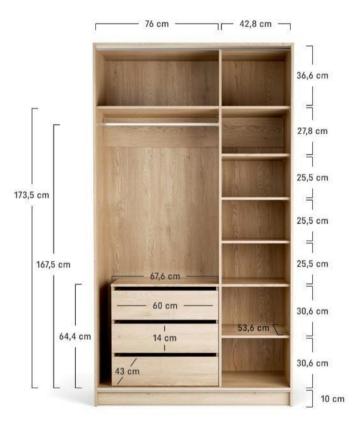
неі**д**нт: **225 ст**

DEPTH: **60** cm (SHEET: 58.3 cm, FRONT: 1.6 cm)

INTERIOR PACKAGES:







EASY

COMFORT

MAXI

WIDTH: **125 cm** (123.6 in)

неі**д**нт: **240 ст**

DEPTH: $60\ cm$ (SHEET: 58.3 cm, FRONT: 1.6 cm)

INTERIOR PACKAGES:







EASY

COMFORT

MAXI

WIDTH: 125 cm HEIGHT: 225 cm INTERIOR PACKAGE: EASY





WIDTH: 125 cm HEIGHT: 225 cm Interior package: Maxim





WIDTH: **140 cm** HEIGHT: **225 cm**

DEPTH: $60\ cm$ (SHEET: 58.3 cm, FRONT: 1.6 cm)

INTERIOR PACKAGES:



WIDTH: **140 cm** HEIGHT: **240 cm**

DEPTH: $60\ cm$ (SHEET: 58.3 cm, FRONT: 1.6 cm)

INTERIOR PACKAGES:



WIDTH: 140 cm HEIGHT: 240 cm INTERIOR PACKAGE: EASY





WIDTH: 140 cm HEIGHT: 240 cm

INTERIOR PACKAGE: COMFORT





WIDTH: 160 cm HEIGHT: 225 cm

DEPTH: 60~cm (SHEET: 58.3 cm, FRONT: 1.6 cm)

INTERIOR PACKAGES:



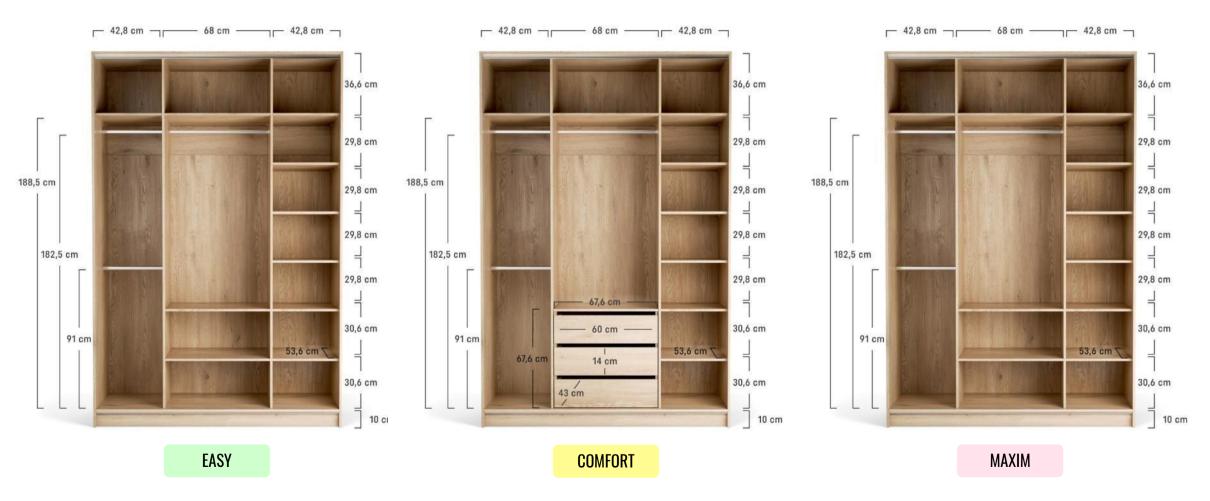
EASY

COMFORT

WIDTH: 160 cm HEIGHT: 240 cm

DEPTH: $60\ cm$ (SHEET: 58.3 cm, FRONT: 1.6 cm)

INTERIOR PACKAGES:



WIDTH: 160 cm

HEIGHT: 240 cm INTERIOR PACKAGE: MAXI









WIDTH: 160 cm HEIGHT: 240 cm

INTERIOR PACKAGE: MAXI

WIDTH: **175 cm** HEIGHT: **225 cm**

DEPTH: 60~cm (SHEET: 58.3 cm, FRONT: 1.6 cm)

INTERIOR PACKAGES:



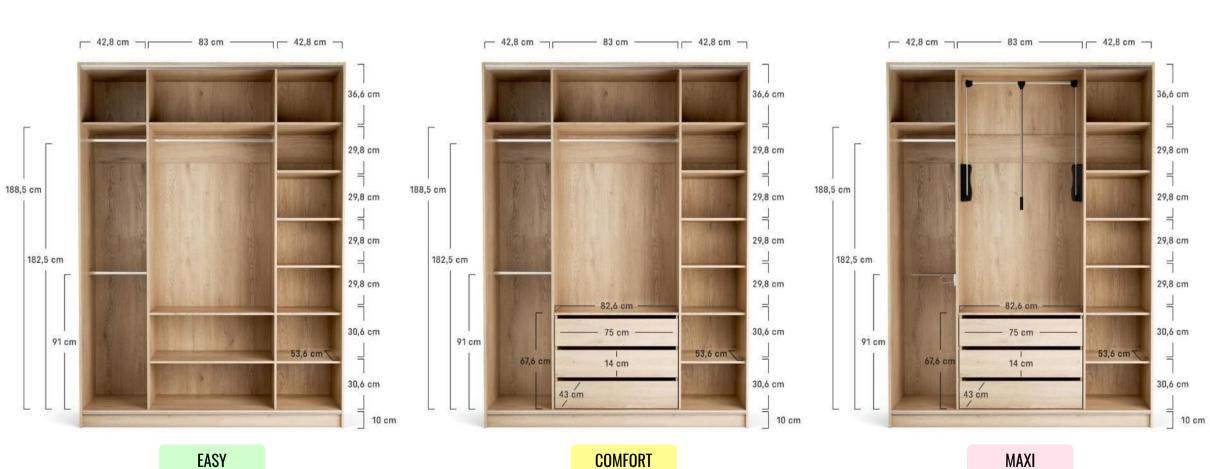
EASY

COMFORT

width: 175 cm Height: 240 cm

DEPTH: 60~cm (SHEET: 58.3 cm, FRONT: 1.6 cm)

INTERIOR PACKAGES:







WIDTH: **200 cm** HEIGHT: **225 cm**

DEPTH: $60\,$ cm (SHEET: 58.3 cm, FRONT: 1.6 cm)

INTERIOR PACKAGES:



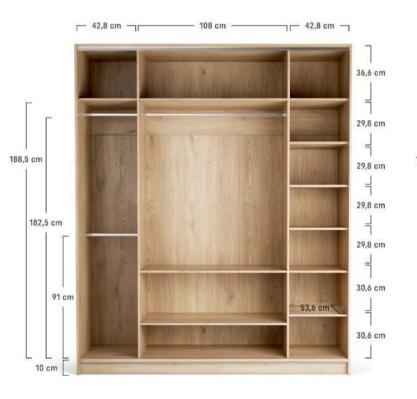
EASY

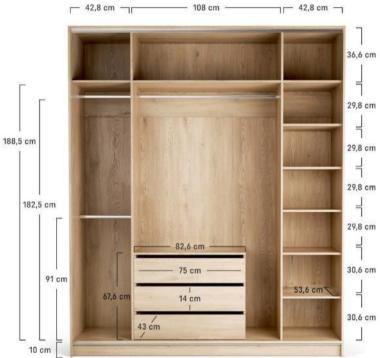
COMFORT

WIDTH: **200 cm** HEIGHT: **240 cm**

DEPTH: **60 cm** (SHEET: 58.3 cm, FRONT: 1.6 cm)

INTERIOR PACKAGES:







EASY

MAXI

WIDTH: 200 cm HEIGHT: 240 cm INTERIOR PACKAGE: EASY









WIDTH: 200 cm HEIGHT: 240 cm

INTERIOR PACKAGE: MAXI











十

WIDTH: 140 cm HEIGHT: 240 cm

INTERIOR PACKAGE: COMFORT





WIDTH: 140 cm

HEIGHT: 240 cm INTERIOR PACKAGE: COMFORT





╂

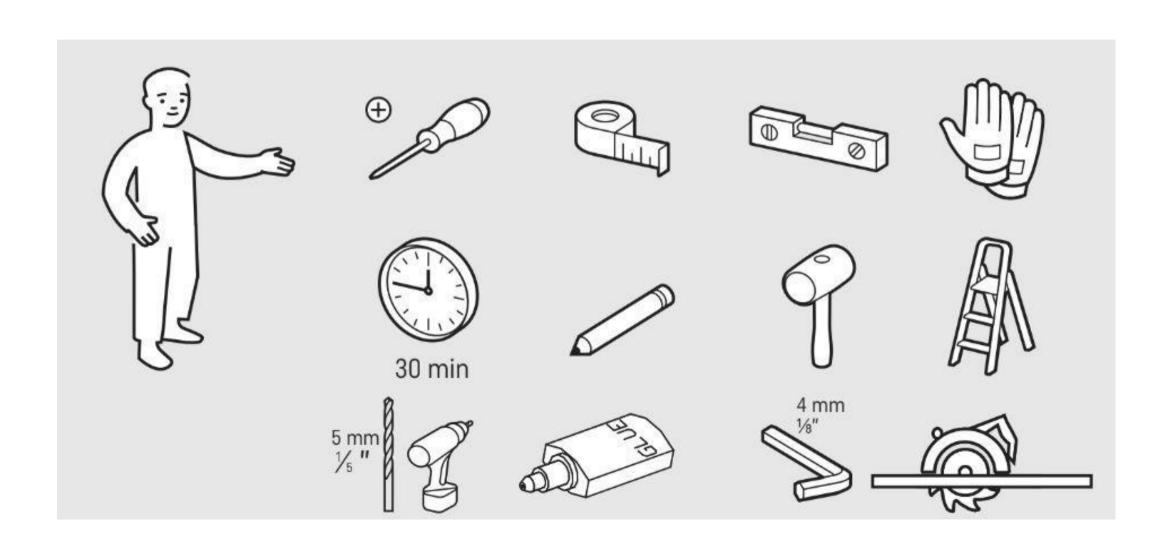
WIDTH: 140 cm HEIGHT: 240 cm

INTERIOR PACKAGE: COMFORT



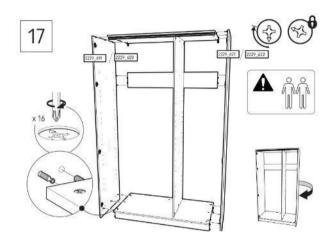
POSIBILITY TO APPLY COVER PANELS AND SIDE COVERS

SELECTED STEPS FROM ASSEMBLY INSTRUCTIONS

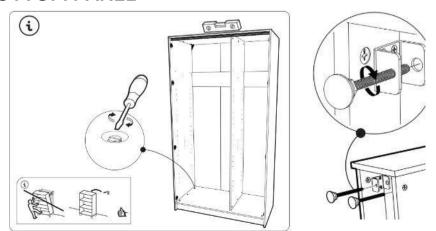


WARDROBE ASSEMBLY

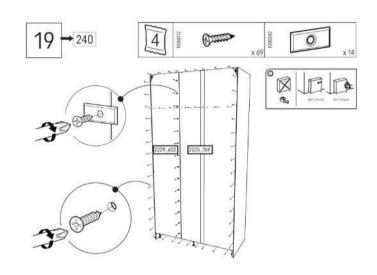
WARDROBE ASSEMBLY IS CARRIED OUT VERTICALLY (MIN. 2 PERSONS)



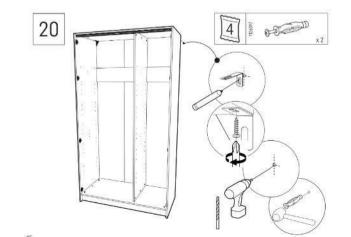
EACH WARDROBE HAS ADJUSTMENT FEET WHICH CAN BE ADJUSTED THROUGH HOLES IN THE BOTTOM PANEL



WARDROBE IS MOUNTED IN A PLACE WHERE THE BACK WALL CAN BE SCREWED ON



THE NEED TO FIX WARDROBE TO THE WALL

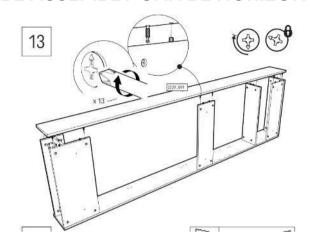




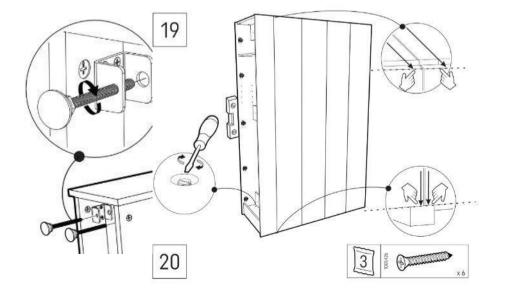
INSTALLATION OF SIDE WARDROBES

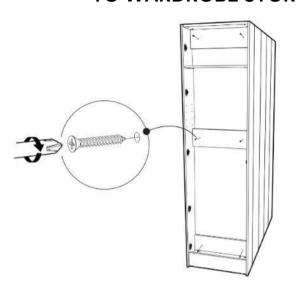
WARDROBE IS MOUNTED ON THE SIDE TO WARDROBE STOR

WARDROBE ASSEMBLY CAN BE HORIZONTAL

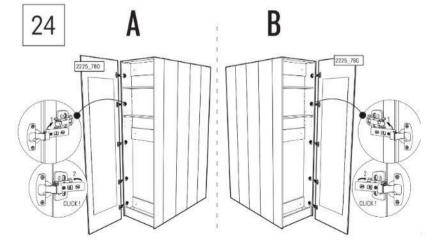


WARDROBE ALSO HAS ADJUSTMENT FEET FOR LEVELLING





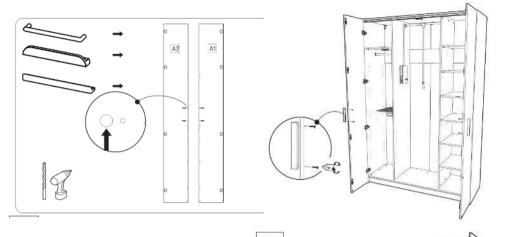
UNIVERSAL DESIGN FOR LEFT OR RIGHT-HAND INSTALLATION





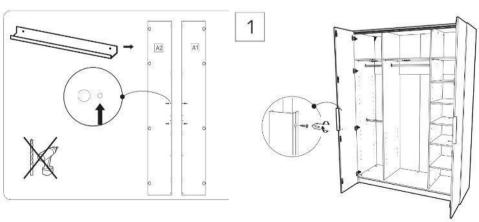
MOUNTING OF HANDLES

SHORT HANDLES



LONG HANDLES

EDGE HANDLES






WARDROBE SIDE OVERLAY

- full sides in the colour of the fronts (white, grey, black, sand beige. No oak overlay -
- > then the customer has a visible oak body)
- 2 panel heights adapted to wardrobe heights

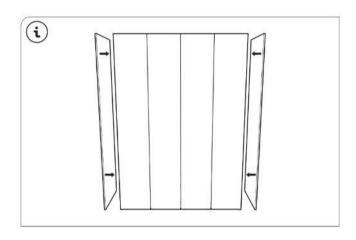




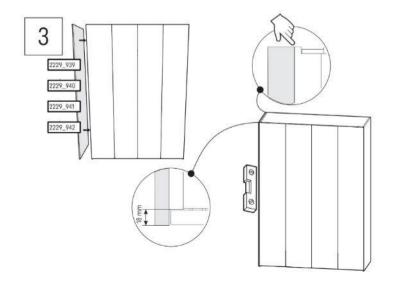


INSTALLATION OF SIDE PANELS

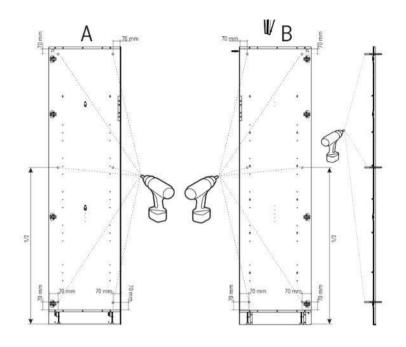
UNIVERSAL APPLICATION - CAN BE MOUNTED ON THE RIGHT OR LEFT



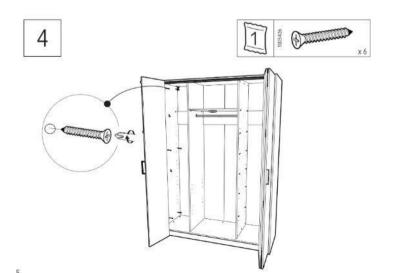
THE SIDE PANELS ARE FACED WITH THE WARDROBE FRONT



BEFORE INSTALLATION DRILL THE HOLES



SCREWING OF COMPONENTS TO WARDROBE FROM INSIDE THE CABINET





MASKING PANELS

TOP MASKING PANEL

(dimension: 247 x 28.5 cm)


TRANSVERSE MASKING PANEL

(dimension: 60 x 28.5 cm)

SIDE MASKING PANEL

(dimension: 239.5x 28.5 cm) (dimension: 224.5 x 28.5 cm)

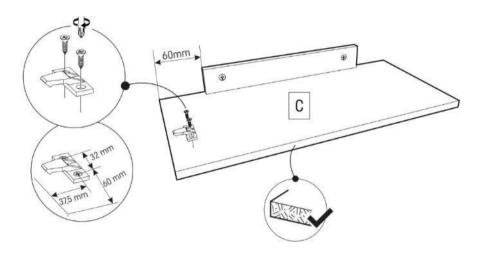




MOUNTING ELEMENTS FOR COVER PANELS

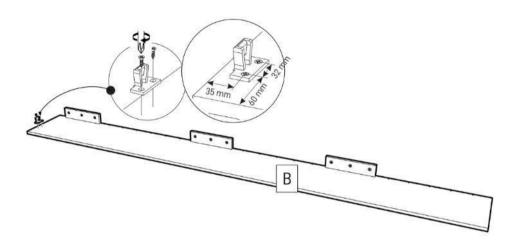
TRANSVERSE MASKING PANEL

(dimension: $60 \times 28.5 \text{ cm}$)

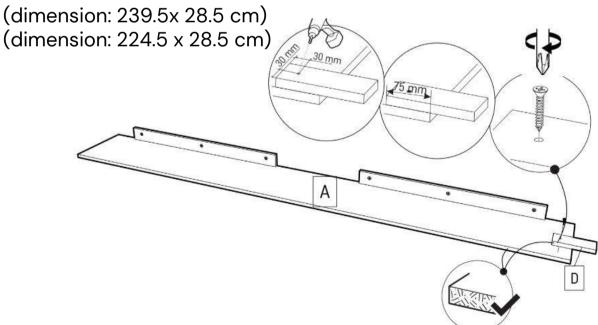


TOP MASKING PANEL

(dimension: 247 x 28.5 cm)

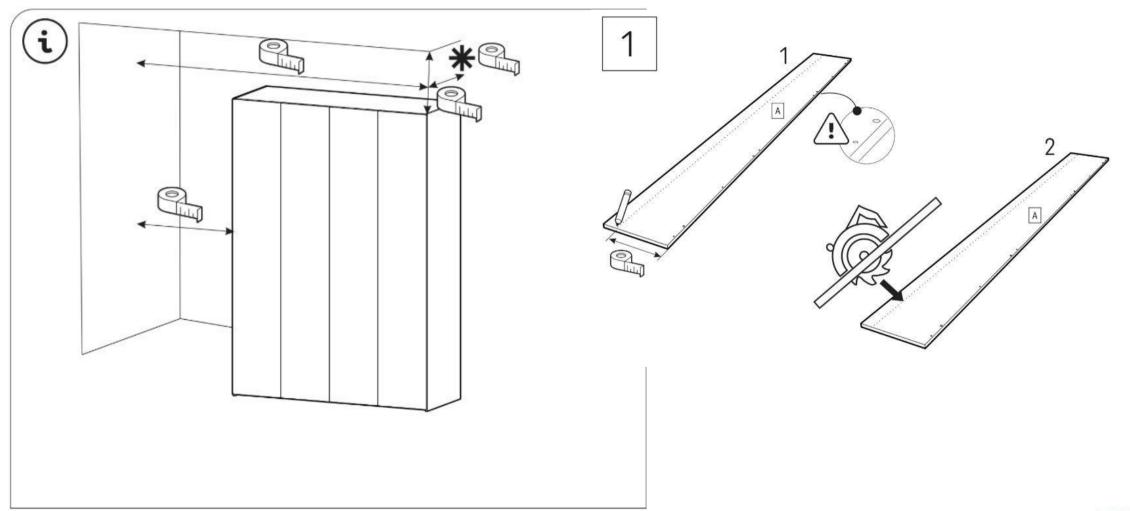


SIDE MASKING PANEL

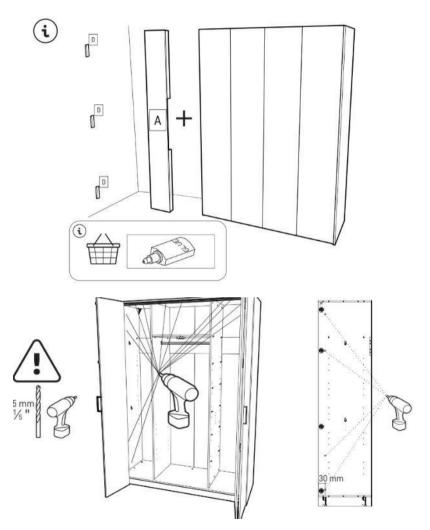


CUTTING MASKING PANELS

CUTTING OF THE PANELS REQUIRES MEASUREMENTS AT SEVERAL POINTS

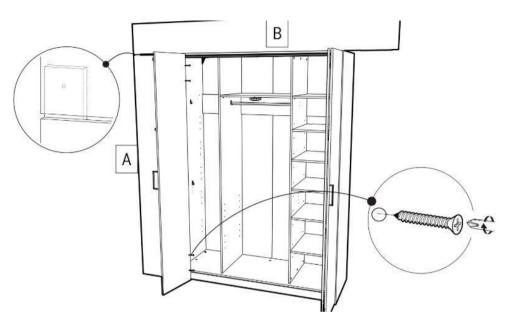


INSTALLATION OF COVER PANELS

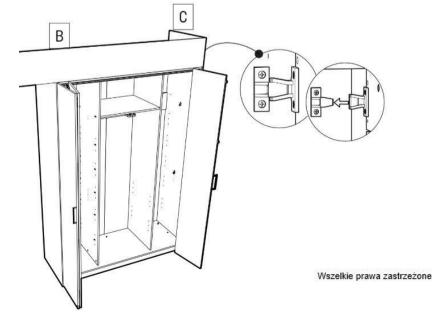


SCREWING OF COMPONENTS TO WARDROBE FROM INSIDE THE CABINET

TOP + SIDE MASKING PANEL



UPPER + TRANSVERSE MASKING PANEL



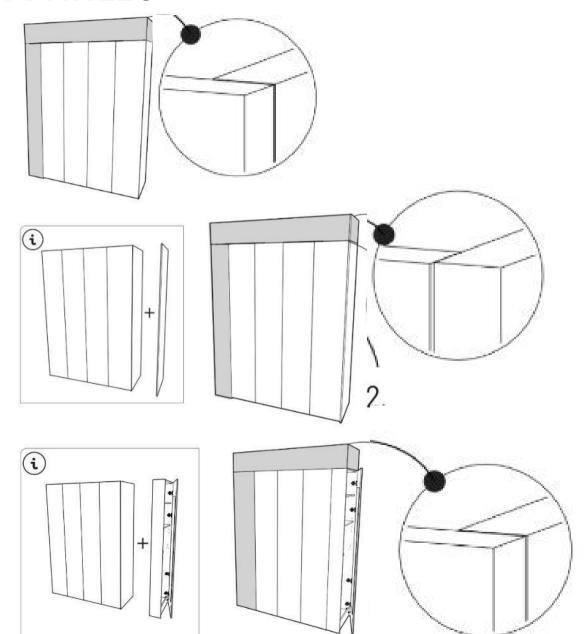


LAYOUT OF COVER PANELS

WARDROBE WITHOUT SIDE PANELS

WARDROBE WITH OVERLAY SIDE

WARDROBE WITH SIDE WARDROBE









WARDROBE ARRANGEMENT IN AN ALCOVE COMBINATION OF TOP AND SIDE PANEL







DIFFERENT CROSS-PANEL LAYOUTS

- WITH SIDE WARDROBE
- WITH SIDE PANEL



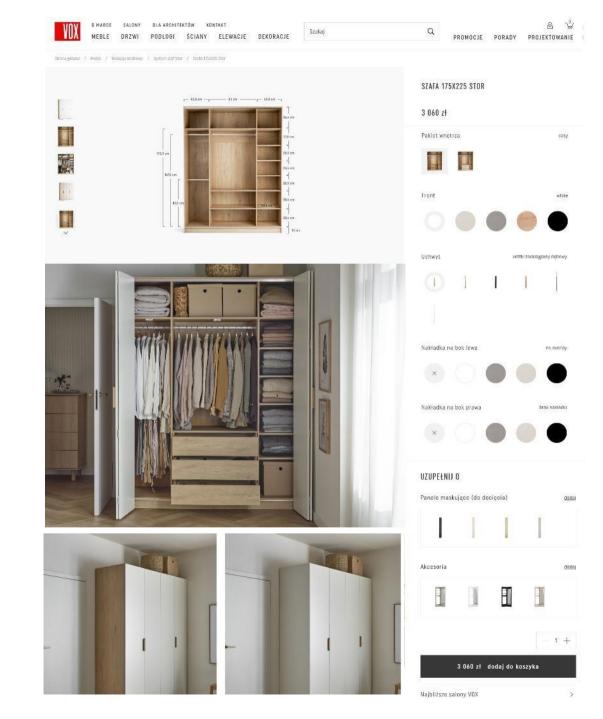


LENGTHWISE CONNECTION OF TOP PANELS WHEN WARDROBE IS CONNECTED

ORDERING OPTIONS

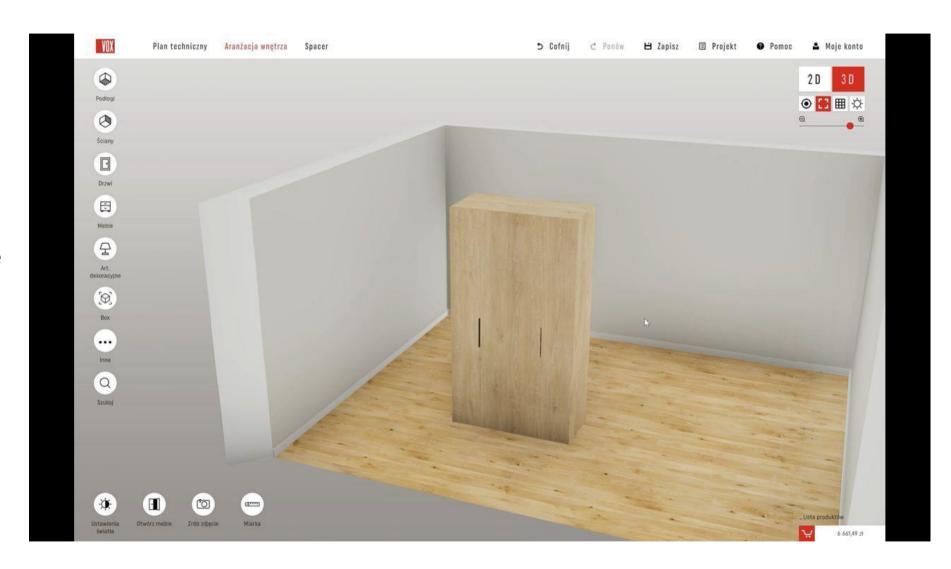
WEB CONFIGURATOR

- Configurator in steps (possibility to configure Stor wardrobe + side panels)
- Masking panels, side wardrobes, accessories to be added separately to the basket (complementary products)



VOXBOX

- Closed and open wardrobes 3d models available.
- Wardrobe configuration by editing ("brush").
- Dedicated functionality for adding side panels ("plus")
- Top and side panels to be added manually via BOX ("plus").



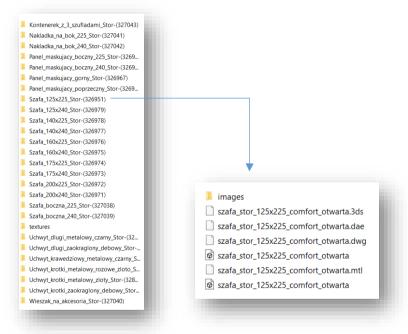
3D READY-MADE WARDROBE MODELS IN EACH PACKAGE

3D models for downloading

LINK







STOR AVAILABLE IN KIS LIST

